ROLLERDRIVE SERIES EC5000

Application area

Drive for unit handling conveyor

platens in deep freeze conditions.

usable in shuttle systems, aligning

conveyor segments or transfers to

other "conveyor system branches".

Suitable for straight conveyors and

systems, such as transporting cardboard cartons, containers or

especially zero-pressure accumulation conveyors. Also

ø 50 mm, cylindrical, IP54, for -30 to 0 °C



24V

48V

20W

35W

50W

. ..

BI

Compact design

The motor integrated in the tube allows a very compact design of the conveyor system.

Very energy-efficient

The brushless drive features energy recovery when braking. The conveyor system can operate without pneumatics or conventional drives, which must be operated continually.

Flexible possible applications

RollerDrive is available in many variations, allowing it to be used in all types of different conveyor systems. For the user, this translates into a single interface instead of many. Depending on the application area, PolyVee, round or toothed belts can be used for the transmission of force. Nine gear ratios allow selecting the perfect pairing between speed and torque. The electronic holding brake (Zero-Motion-Hold) holds conveying goods in position, even on gravity conveyors.

Low-noise

The use of decoupling elements achieves particularly low-noise running.

Maintenance-free and installation-friendly

The drive with internal commutation electronics does not require any maintenance. It features an overload protection that prevents damages due to overtemperature or blockage. It is connected securely without complex screw connection by using a motor cable with 5-pin snap-in plug.



Stop Roller

	c	3
	Ġ	5
	C)
	Ч	2
	٩	,
	ì	
	9	ט
	2	2
	à	
l	1	
	0	D
	9	9
ı	4	4

Controls

29

Technical data

Rated voltage	24 V	24 V	48 V	48 V	
Power	35 W	50 W	35 W	50 W	
Rated current	2.2 A	3.4 A	1.1 A	1.7 A	
Starting current	5.5 A	7.5 A	2.8 A	3.8 A	
Max. noise emission (installed)	55 dB (A), application-dependent				
Length of motor cable		500 mm			
Max. reference length	1500 mm				
Ambient temperature in operation	−30 to 0 °C				
Motor shaft	Stainless steel, 11 mm HEX, thread M12 x1				
Anti-static version	Yes (< 10 ⁶ Ω)				
Tube wall thickness	ø 50 mm: 1.5 mm				
	ø 51 mm: 2 mm				
Tube material	Zinc-plated steel, stainless steel				
Tube sleeving	PVC sleeve 2 mm, 5 mm				
	PU sleeve 5 mm				
	Lagging 2 to 5 mm (stainless steel tube material only)				

Maximum load capacity

The maximum load capacity of the RollerDrive EC5000 depends on the drive head and the length of the RollerDrive.

Length of RollerDrive	≤ 1000 mm	1100 mm	1200 mm	1300 mm	1400 mm	1500 mm
Maximum load capacity per RollerDrive without drive head	1100 N	925 N	750 N	650 N	550 N	475 N
Maximum load capacity per RollerDrive with drive head (PolyVee, round or toothed belt)	350 N					

Design versions

35 W

Gear ratio	Max. conveying speed [m/s]	Min. conveying speed [m/s]	Rated torque [Nm]	Acceleration torque	Zero motion hold [Nm]
30:1	0.60	0.03	1.49	3.74	3.74
42:1	0.43	0.02	2.07	5.18	5.18
49:1	0.37	0.02	2.42	6.04	6.04

© 07 | 2023 Interroll

ROLLERDRIVE SERIES EC5000

 \varnothing 50 mm, cylindrical, IP54, for -30 to 0 °C



50 W

48V

20W

35W

ดพา

, (1

BI

Gear ratio	Max. conveying speed [m/s]	Min. conveying speed [m/s]	Rated torque [Nm]	Acceleration torque	Zero motion hold [Nm]
13:1	1.39	0.06	0.91	2.29	2.29
18:1	1.00	0.04	1.27	3.17	3.17
21:1	0.86	0.04	1.48	3.70	3.70
30:1	0.60	0.03	2.13	5.34	5.34
42:1	0.43	0.02	2.96	7.40	7.40
49:1	0.37	0.02	3.45	8.63	8.63
78:1	0.23	0.01	5.07	13.00	13.00
108:1	0.17	0.01	7.07	13.00	13.00

Before the run-in, the values may differ up to ± 20 %. After a run-in phase, the values vary only in the range of ± 10 % for 95 % of all RollerDrive used.

Dimensions

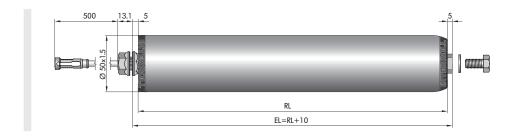
The minimum reference length depends on the gear box variant, the grooves in the tube and the drive or the bearing assembly. A sufficient axial play is already taken into account, so that the actual clear width between side profiles is required. A hexagon hole measuring at least 11.2 mm is recommended for fastening on the cable side. If the RollerDrive is inserted obliquely, the fastening hole must be designed larger accordingly. The fastening hole of the EC5000 on the opposite side depends on its version. When fastening using the hexagon spring shaft, a hexagon hole measuring at least 11.2 mm should also be planned. In case of a screw fastening, a drilled hole with a diameter of 8.5 mm should be planned.

Ordering dimensions for tube sleeves starting at page 99

RL = Reference length/ordering length

EL = Installation length, clear width between side profiles

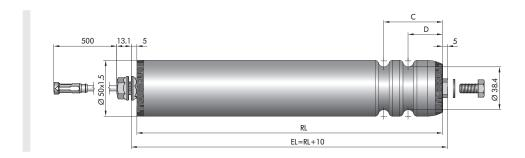
M8 female thread, without grooves



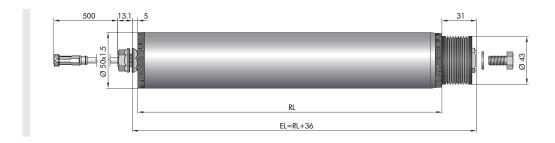
ROLLERDRIVE SERIES EC5000

 \varnothing 50 mm, cylindrical, IP54, for -30 to 0 °C

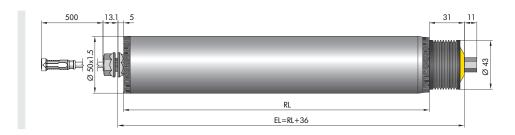
M8 female thread, with grooves



PolyVee drive head with M8 female thread



PolyVee drive head with hexagon spring shaft



Round belt drive head with M8 female thread

