CONTROLS MULTICONTROL BI

Application area

Zero-pressure accumulation

medium to high number of

conveying (ZPA) for systems with

conveyor zones. Control of the Interroll Transfer and High

Performance Divert as well as

Interroll Pallet Drive (via Pallet

Control). Control of RollerDrive

EC5000 BI in applications with

positioning demand.

For EC5000 24 V, 48 V 20 W, 35 W, 50 W, with bus interface (CANopen)



24V

48V

20W

35W

50W

. .

BI

Product description

The MultiControl is a four-zone control. This means that up to four RollerDrive EC5000 BI and four zone sensors can be connected. The use of Y-cables enables connecting four additional inputs or outputs. The connections can be configured individually.

MultiControl is multi-protocol-capable. PROFINET, EtherNet/IP and EtherCat can be used via simple switching.

With help of the MultiControl, sensors and RollerDrive are directly integrated into the field bus level. An additional sensor/actuator level and, as a result, additional communication lines or a gateway become redundant. A standard flat cable is used for power supply. They can simply be cut to the desired length and can be connected very quickly using the piercing technology of MultiControl.

The separate voltage supply allows a safe power-off of the RollerDrive while the bus communication and sensors can continue to be used.

Addressing and naming is done over PLC software, a web user interface, or with the Interroll Teach-In method. With the Teach-In method, automatic addressing and configuration of all MultiControl is possible. In addition, the sequence of all MultiControls in the conveyor line can be determined. This saves time during the commissioning on site.



CONTROLS MULTICONTROL BI

For EC5000 24 V, 48 V 20 W, 35 W, 50 W, with bus interface (CANopen)

Functions

- · Easy handling One control card for PROFINET, EtherNet/IP and EtherCat (simple toggling of bus protocols)
- · Independent power supply for RollerDrive
- · Plug & Play in case of replacements no addressing or configuration required
- · Status display with LEDs for all functions and I/Os
- · Integrated logic for zero-pressure accumulation conveying incl. initialization
- Secure communication with the use of certificates: PROFINET Conformance Class B, EtherNet/IP ODVA Conformance, EtherCat Conformance
- · Configuration via PLC, web browser menu and via teach-In method of:
 - Speed, direction of rotation, start and stop ramp of RollerDrive
 - Sensor properties
 - Timer
- Error handling
- Logic (single/train release)
- · UL-listed
- Voltage limitation via brake chopper
- · Variable process images for optimizing the data volumes transferred between MultiControl and PLC
- · Functional ground connection for shield of communication line
- Polarity reversal protection of voltage supply
- · Short circuit-proof design of voltage supply of inputs and outputs
- · Precise error diagnostics of EC5000 Analysis via web browser menu and PLC
- · Automatic addressing of all connected EC5000s
- · Test operation without previous configuration or connection of a PLC
- Positioning the connected EC5000 together with a PLC
- Analysis of various RollerDrive data via web browser menu and PLC:
- Operating hours
- Throughput
- Temperature of EC5000
- System status indicators
- Life cycle indicator (allows preventive maintenance, resulting in increased availability)

Possible applications

Jse of a PLC	Function of a PLC	Function of MultiControl
10	• None	Implementation of ZPA logicVisualization of EC5000 data
es (es	Influencing the ZPA logicTracking of conveying goodsError diagnostics	Implementation of ZPA logicImplementation of PLC specifications
es es	 The PLC must be programmed and controls all connected RollerDrive via this program Tracking of conveying goods and error diagnostics Specification of target position in positioning mode 	 Function as input/output card Transmits the status of all sensors, RollerDrive and, if necessary, error information to the PLC

© 07 | 2023 Interroll 71

CONTROLS MULTICONTROL BI

For EC5000 24 V, 48 V 20 W, 35 W, 50 W, with bus interface (CANopen)



48V

20W

35W

50W

BI

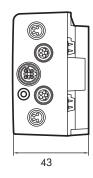
Technical data

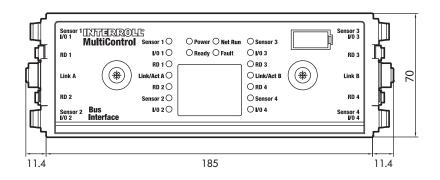
Electrical data	
Rated voltage	24 or 48 V DC
Voltage range	24 V DC: 22 to 27.5 V DC 48 V DC: 44 to 51.5 V DC (voltage supply of RollerDrive only)
Current consumption	Logic supply voltage: MultiControl: max. 0.2 A + connected sensors/actuators = max. 1.6 A + current of RollerDrive EC5000*
Fuses	For logicFor RollerDriveFor sensors and I/Os, can be reset
Protection rate	IP54
Ambient conditions	
Ambient temperature in operation	−30 to 40 °C
Ambient temperature during transport and storage	−40 to 80 °C
Max. installation height above sea level	1000 m**

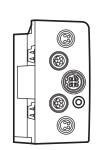
^{*} The power of EC5000 depends on the application, e.g., conveying good weight, conveying speed, acceleration ramp, and on the EC5000 used (refer to the corresponding chapter).

Dimensions

MultiControl







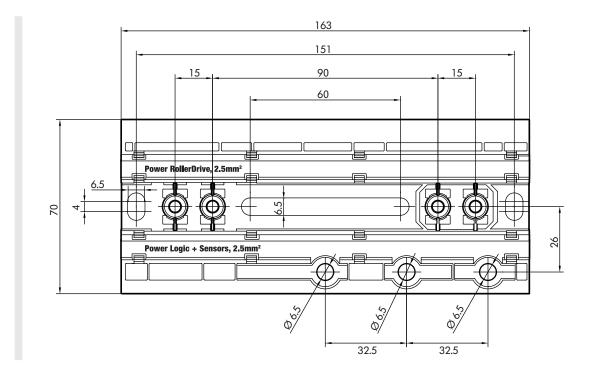
© 07 | 2023 Interroll

^{**} The installation in systems at an altitude above 1000 m is possible. However, this can lead to a reduction of the performance values.

CONTROLS MULTICONTROL BI

For EC5000 24 V, 48 V 20 W, 35 W, 50 W, with bus interface (CANopen)

Base plate



To be able to position the magnetic key, the distance from the top edge of MultiControl to adjacent components must be at least 10 mm.

Accessories

- · Flat cable for voltage supply, page 93
- Magnetic key, page 96
- MultiControl dummy plug, page 95
- · RollerDrive EC5000 extension cable, page 93
- · MultiControl communication cable, page 94
- · MultiControl Y-cable, page 94
- · Switching power supply HP5424, page 82
- · Switching power supply HP5448, page 86
- · Cable distribution, page 95
- · Shield connection cable, page 95

Ordering information

Article number: S-1103564Scope of supply: Base plate